

for more information, please visit our website.

8/29/2023 / All data subject to change.

Selection: Compact Screw Compressors CS // CSV

## Input Values

Compressor model CSH8553-110Y

Refrigerant R134a

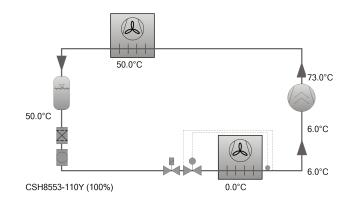
Reference temperature Dew point temp.

Evaporating SST 0 °C
Condensing SDT 50.0 °C
Liq. subc. (in condenser) 0 K
Suct. gas superheat 6.00 K
Useful superheat 100%
Operating mode Standard
Power supply 400V-3-50Hz

Capacity control 100%

Additional cooling Automatic

Max. discharge gas temp. 110.0 °C



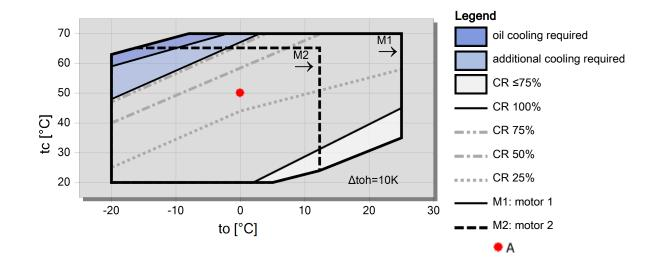
1/4

### Result

Compressor	CSH8553-110Y-40P
Capacity steps	100%
Cooling capacity	146.6 kW
Cooling capacity *	147.8 kW
Evaporator capacity	146.6 kW
Power input	52.8 kW
Current (400V)	94.0 A
Voltage range	380-415V
Condenser capacity	199.4 kW
COP/EER	2.78
COP/EER *	2.80
Mass flow LP	4014 kg/h
Mass flow HP	4014 kg/h
Operating mode	Standard
Liquid temp.	50.0 °C
Oil volume flow	0.90 m³/h
Cooling method	
Discharge gas temp. w/o cooling	73.0 °C

\*According to EN12900 (10K suction gas superheat, 0K liquid subcooling, see tech. data/ notes)

# **Application Limits Standard CSH8553-110**





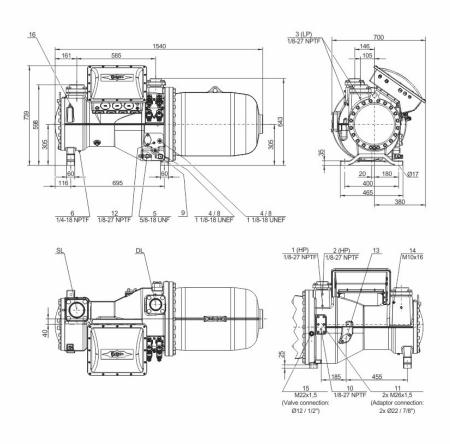
for more information, please visit our website.

8/29/2023 / All data subject to change.

2/4

# Technical Data: CSH8553-110Y

# **Dimensions and Connections**





for more information, please visit our website.

BITZER Software v6.18.0 rev2811 8/29/2023 / All data subject to change.

3/4

#### **Technical Data**

**Technical Data** 

Displacement (2900 RPM 50 Hz) 315 m<sup>3</sup>/h 380 m³/h Displacement (3500 RPM 60 Hz) Weight 850 kg Max. pressure (LP/HP) 19 / 28 bar Connection suction line **DN 100** Connection discharge line 76 mm - 3 1/8" Oil type R1234yf/R1234ze(E)/R450A/R513A/R515B BSE170 (Option) Oil type R134a/R407C/R404A/R507A/R407A/R407F BSE170 (Option) Oil type R22 B320SH (Standard)

Motor data

Motor version 1

Motor voltage (more on request) 380-415V PW-3-50Hz

Max operating current 185.0 A Winding ratio 50/50

Starting current (Rotor locked) 520.0 A D / 801.0 A DD

Max. Power input 112.0 kW

**Extent of delivery (Standard)** 

Enclosure class IP54

Oil heater 300 W (Standard)

Oil separatorStandardOil filterStandardDischarge gas temperature sensorStandardStart unloadingStandard

Capacity Control - 4-step 100-75-50-25% (Standard)
Capacity Control - infinite 100-25% (Standard)

Built-in check valve Standard

Motor protection SE-E1 (Standard), SE-E3(Standard for 660-690V)

Oil charge 21,0 dm³

**Available Options** 

Oil level switch min / max OLC-D1-S (Option)

Discharge shut-off valve Option
Suction shut-off valve Option
Shut-off valve for ECO with muffler Option
Liquid injection with integrated nozzle Option
Bridges for DOL start Option
with sound jacket Option
Vibration dampers Option

Motor protection SE-i1 (200-690V)



for more information, please visit our website.

BITZER Software v6.18.0 rev2811

8/29/2023 / All data subject to change.

4/4

# **Compact Screw Compressors CS**

#### Reference points for evaporating and condensing pressures

Connection positions 1 (HP) and 3 (LP) on the compressor (see dimensions). The pressure drop for shut-off valves and check valves has not been taken into consideration. This is the worldwide state of the art for compact screws, as in factory-produced chillers shut-off valves are often omitted and the check valve can also be arranged as an external com-ponent in the discharge line. For the sake of the international comparability of performance data, this standard has been adopted for the screw compressors of the CSH/CSW/CSVH series.

### ASERCOM certified performance data

The Association of European Refrigeration Component Manufacturers has implemented a procedure of certifying performance data. The high standard of these certifications is assured by:

- \* plausibility tests of the data performed by experts.
- \* regular measurements at independent institutes.

These high efforts result in the fact that only a limited number of compressors can be submitted. Due to this not all BITZER compressors are certified up to now.Performance data of compressors which fulfil the strict requirements may carry the label "ASERCOM certified". In this software you will find the label at the respective compressors on the right side below the field "result" or in the print out of the performance data. All certified compressors and further information are listed on the homepage of ASERCOM.

#### Legend of connection positions according to "Dimensions":

- 1 High pressure connection (HP)
- 2 Additional high pressure connection
- 3 Low pressure connection (LP)
- 4 Oil sight glass
- 5 Oil valve for maitenance (standard) / connection for oil equalisation (parallel operation)
- 6 Oil drain plug (motor housing)
- 7 CSH only, except CSH6583, CSH6593, CSH95103 and CSH95113: Connection for electro-mechanical oil level switch in case of replacing a CSH.1 by a CSH.3
- 8 Connection for opto-electronical oil level switch (OLC-D1-S) CSVH: integrated into FI control
- CS.105: connected to monitoring module
- 9 Oil heater with sleeve (standard) CSVH: integrated into FI control
- CS.105: connected to monitoring module
- 10 Oil pressure connection
- 11 External oil cooler connections (adaptor optional)
- 11a outlet to oil cooler
- 11b inlet / return from oil cooler
- 12 Oil temperature sensor (PTC) CSVH: integrated into FI control
- CS.105: connected to monitoring module
- 13 Economiser connection (ECO) (shut-off valve optional CSH: with pulsation muffler)
- 14 Threaded bore for pipe support
- CS.L line for ECO or LI

CSVH:

- 14a line for ECO
- 14b line for FI cooling
- 15 Liquid injection connection (LI) (CSH: shut-off valve optional)
- 16 Earth screw for housing
- 17 Connection for oil and gas return (for systems with flooded evaporator adaptor optional)
- 18 Oil filter (maitenance connection)
- 19 FI cooling (liquid refrigerant)
- 20 Frequency inverter (FI)
- 21 Oil injection valve (internal)
- 24 Gas permeable plug
- SL Suction gas line
- DL Discharge gas line

Dimensions can show tolerances according to EN ISO 13920-B.